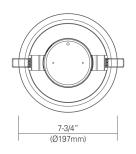
# 8061

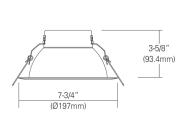
120V-277V Universal Voltage

Catalog #:	Туре
Project:	Doto
Prepared by:	Date

## 6" NON-IC, Architectural LED Retrofit or New Construction Downlight







#### **DESCRIPTION**

This 6" LED recessed downlight retrofit trim with integral one piece housing is designed for easy installation when retrofitting or new construction high output lighting is needed. Designed to replace most existing 6-3/8" to 7-1/4" aperture downlights.

#### **DESIGN FEATURES**

#### Construction

- Heavy gauge aluminum reflector allows heat dissipation
- Designed to replace most existing 6-3/8" to 7-1/4" aperture downlights
- New construction mounting plate accessory available

#### **Electrical**


- 120-277V AC
- Dimmable TRIAC and 0-10V dimming in one module
- 50,000 hour projected life
- 15.2W, 1280lm (source), 985lm (delivered)
- 20.2W, 1710lm (source), 1295lm (delivered)
- 30W, 2570lm (source), 1915lm (delivered)
- 3000K | 3500K | 4000K | 80 CRI
- Beam Angle: 60°

#### **Finish**

Available in Haze clear finish

#### Installation

- Easy-quick metal connector case supplied allowing easy and sturdier wire connector
- Provided Easy-quick connector case



#### Certifications

- cCSAus certified for damp location
- **Energy Star listed**
- 5 year limited warranty

ORDERING GUIDE Example: 8061-15-35-EM				
Model #	Wattage	CCT	EM Option	
8061				
8061	-15 : 15.2W -20 : 20.2W -30 : 30.0W	-30 : 3000K -35 : 3500K -40 : 4000K	blank : no EM option -EM : EM Battery Backup	
Accessories	(sold separately)			
8166H	6" Non-IC New Construction Mounting Plate			
8166HIC	6" IC New Construction Mounting Plate			









### 8061

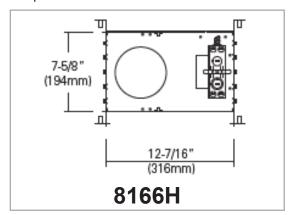
120V-277V Universal Voltage

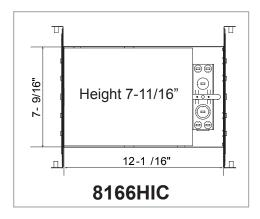
### **Specification & Ordering**

#### **New Construction Mounting Plate Accessory**

(sold separately)

- New construction installations use mounting plate 8166H or 8166HIC
- Heavy gauge bar hangers that include captive nails allow for the housing to be secured to ceilings joist or suspended "T" bar construction are included





#### **Compatible Dimmers:**

#### **Triac Approved Dimmers**

- Lutron: Skylark SLV Series, SCL Series, Contour Series, Homeworks RPM-4U\*, QS HQRD-6ND Series, QS HQRD-10ND Series, Diva DVCL Series, DVLV Series\*, Nova T NT Series, Glyder GLV Series, Ariadni AYCL Series, RadioRA 2 10ND Series, Maestro Wireless MRF 2-6ND Series
- · Leviton: SureSlide 6633\*
- Lutron: Skylark SELV Series\*, Homeworks QS HQRD-6NA\*, Maestro MAELV Series\*, MRF 2-6ELV Series\*, Diva DVELV Series\*, NovaT \* NTELV Series\*, RadioRA RRD-6NA Series\*

#### 0-10V Approved Dimmers

- Lutron: Nova® 0-10V: NTFTV, Diva® 0-10V: DVTV
- Leviton: Decora 0-10V: IP710DL

# FRK & LFK and SFK Series ETL Classified for retrofit in the following 6" architectural housings

- Halo: PD6V142E, PD6V120, PD6V501E, PD6V701E, PD6V1001E
- Juno: CV6-118T, CV6-126Q, CV6-126/32T, TC906, MX6-(50,70,100), M6-(70,100)
- · Lithonia: LP6F, CCR62, LP6H, LP6, LV

